
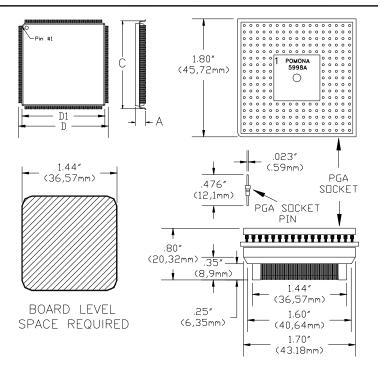


## Model 5998A 240 Lead QFP Test Clip with PGA, .50 mm Lead Pitch

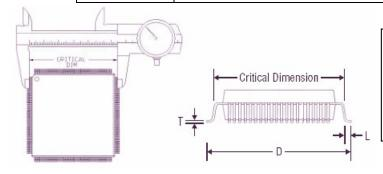




## **FEATURES:**

- ✓ Test clips provide the user with an easy means to connect instrumentation to the SMT leads of 240 pin plastic, metal and ceramic quad flatpack (QFP) chips.
- ✓ The clip mechanically attaches to a surface mounted chip.
- ✓ A custom designed interface with high density plastic, metal and ceramic QFP surface mount chip leads.
- ✓ Two-stage alignment assures positive connection.
- ✓ Gold plated contacts and PGA sockets assure noise free connections.
- ✓ Included 50 PGA pins.

Pomona Model	Lead Pitch	Leads "D"	Body "D1"	Chip Height "A"	Critical Dimension "C"*					
5998A	.50mm	34.6mm	32mm	4mm	33.8mm					
7056	Replacement gold plated PGA pins. Package of 100									



\* To calculate the "Critical Dimension" refer to manufacture data sheet or measure with calipers to determine the nominal value of "D", "L" and "T".

$$C = D - 2(L - T)$$

All dimensions are in inches. Tolerances (except noted):  $.xx = \pm .02$ " (,51 mm),  $.xxx = \pm .005$ " (,127 mm). All specifications are to the latest revisions. Specifications are subject to change without notice. Registered trademarks are the property of their respective companies.

Sales: 800-490-2361 Fax: 888-403-3360 Technical Support: 800-241-2060 (technical support@pomonatest.com) For "Where to Buy" information, visit the Pomona web site at www.pomonaelectronics.com

Rev: 100 D1094520



## Model 5998A 240 Lead QFP Test Clip with PGA, .50 mm Lead Pitch

	1	2	3	4	5	6	7	8	9	10	11	12	13	14	15	16	17	
A	239	O 223	O 233	O 235	O 229	O 225	O 219	O 215	211	O 207	201	) 197	) 191	) 189	) 183	) 193	() 179	A
В	13		O 237	O 231	O 227	O 221	O 217	O 213	209	O 205	O 203	) 199	O 195	O 187	O 185	O 181	O 163	В
С	3	5	2	236	232	226	222	216	212	206	202	196	190	186	182	177	173	С
D	9	7	6	0	238	230	224	218	214	208	200	194	188	184	176	171	175	D
E	0	15	10	8	240	234	228	220	210	204	198	192	180	178	172	167	169	E
F	17	19	16	14	12	25+	220	220	210	204	150	132	174	170	166	161	165	F
G	21	23	22	20	18								168	164	162	157	159	G
Н	27	25	26	28	24								160	158	156	157	155	Н
J	31	29	32	34	30								150	158	150	149	153	J
K	35	33	36	38	40								144	148	146	145	147	K
L	39	37	42	36 44	48								138	140	140	143	141	L
M	45	41	46	50	54								138	134	136	139	137	M
N	43	47	52	58	60	72	○ 78	O 84	90	100	O 108	114	132	128	130	139	137	N
Р	55	51	56	64	68	72	7° () 80	04 () 88	$\bigcirc$	$\bigcirc$	100	$\bigcirc$	118	$\bigcirc$	$\bigcirc$	$\bigcirc$	$\bigcirc$	Р
Q	0	$\bigcirc$	$\bigcirc$	$\bigcirc$	$\bigcirc$	$\bigcirc$	$\bigcirc$	$\bigcirc$	94	98	$\bigcirc$	110	$\bigcirc$	124	126	127	129	Q
R	53	57	62	66	70	76	82	86	92	96	102	106	112	116	122	125	123	R
S	43	61	65	67 () 69	75	79 () 77	83	85	89	93	97 () 99	101	107	111	117	121	133	S
	733				/ 1		01		١٠	30	J J	100	103	113	110	100	113	

## PGA Socket Pin Out

All dimensions are in inches. Tolerances (except noted):  $.xx = \pm .02$ " (,51 mm),  $.xxx = \pm .005$ " (,127 mm). All specifications are to the latest revisions. Specifications are subject to change without notice. Registered trademarks are the property of their respective companies.

Rev: 100 D1094520